

Evaluating cracks on Reinforced Concrete Structure

Rama Pramanick

1 Assistant Professor, Civil Engineering, Maulana Abdul Kalam Azad University (Formerly known as WBUT)

ABSTRACT:

A growing concern for a better evaluation of existing concrete structures has shown a need to better understand the structural effects of deterioration. Perform a detailed structural analysis characteristic or distinguishing feature of internal structures such as cracks in the building is very important to a civil engineer and helpful in his career. The most common causes of deterioration in concrete structures are crack, corrosion and exposure condition of the reinforcement. When concrete is subjected to shrinkage then deformation will occur. If this deformation is restrained, restraint forces will appear. Even though cracks are natural in reinforced concrete during the service state, they can cause durability problems if they become too large. Increased reinforcement amount as requirement as need and addition of fiber reinforcement to the concrete are two possibilities to control the cracking. In present paper, shortly describe about what should know every civil engineer in the face of the building has been cracking.

KEYWORDS: crack, corrosion, Exposure condition, Survey, Inspection, Structure health

Date of Submission: 20-02-2019

Date of acceptance: 08-03-2019

I. INTRODUCTION

During their service life, most buildings crack at some point. The appearance of cracks in the building's fabric is a symptom of distress. Cracking is often of little consequence and everything is required once it has been established as static, simple repair by filling or re - pointing. However, a crack may be the first sign of a serious defect that can affect the building's operability or stability. The appearance of cracks can also affect the building's value, in durability, sale ability and litigation. Therefore correctly assessing the significance of cracks is essential. However it is a far from a simple task and is often a subjective exercise. The implications of an incorrect assessment can lead to expensive and unnecessary remedial work. In some instances the remedial work may exacerbate the problem resulting in yet further and more extensive cracking. Cracks in many buildings are an indigenous, undesirable feature. Some cracks result from wear and tear, while others are linked to defects in construction or design. Some of the causes of cracks in buildings are soil expansion and contraction, soil consolidation, vibration, wind, snow loading, overloading and impact. Depending on the cause of the crack, insurance coverage for the repair of cracks may be extended or denied.

II. COMMON CAUSES OF CRACKING

Cracking in reinforced concrete structures of various types can be divided into two main groups:

1 – Structural cracks 2 - Non-structural cracks

In early-stage charisma and charisma into the fresh concrete is plastic and the mold is of concrete road Can be pointed out that the following three categories:

- Shrinkage cracking
- Cracking due to reinforcement corrosion
- Cracking due to drying during the curing

1. Shrinkage Cracking

This type of horizontal cracks due to evaporation of moisture from the concrete surface in ambient air is created. And when the evaporation rate of the concrete surface is very high, high evaporation rate within the concrete and plastic shrinkage cracking of type is created. This type of concrete cracks depend on several factors including temperature, ambient temperature, relative humidity of air, sun and wind, steam velocity inside the concrete mix and water cement ratio.

2. Cracking Due To Reinforcement Corrosion

Environments are very corrosive effect on reinforced concrete structures in the past two decades has been considered highly such effects on the environment of reinforced concrete structures, creating cracks in the concrete cover and bond strength is reduced. In corrosive environments, the influence of chloride irons causes an electrochemical corrosion is that this process will be subsequently oxidized steel. Various materials such as ferrous and ferric oxidation of steel that is formed these products occupy a greater volume of steel consumed and when the corrosion continues, These products accumulated in the reinforcement and expansion causes pressure on surrounding concrete reinforcement are. Corrosion progresses, the pressure builds to such an extent that it caused internal cracks in concrete and can even cause cracking of the coating.

3. CRACKING DUE TO DRYING DURING THE CURING

These cracks are caused due to the impact on load carrying capacity. These cracks may lead to failure of the structure become possible.

III. CRACK STUDY AND DISCUSSION

At this stage, break the present state of affairs ought to be assessed furthermore, broke down. Break width ought to be estimated. It is attractive to break the meter measure just (Figure 3) is utilized and afterward any withdrawal must be drawn on a guide or blueprint structure (Figure 1)



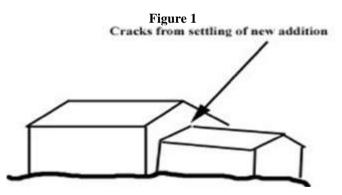


Figure 2

Figure 2 is an exemplary case of how breaks structure between areas of a building. Another expansion has encountered settling because of soil solidification at the new establishment. This will in general pressure the between face between the two structures, causing breaking at the interface. On account of the intermittence at the interface between the old and new expansion, soil development from extension and withdrawal can likewise cause splits.

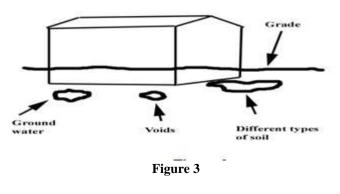


Figure 3 indicates split arrangement from other soil related impacts. Ground water can cause soil erosion and decrease of soil compressive quality, reducing load bearing limit of the establishment, focusing and splitting building materials. Soil voids from ill-advised or inadequate compaction of the sub soil have a comparative impact. Distinctive soil types have typically extraordinary bearing qualities and can cause establishment development related splits.



Figure 4

Figure 4 Cases including splits in structures frequently require a specialized investigation to decide the reason for the break. The historical backdrop of the building, for example, age, when the last rooftop substitution was made, when an expansion was built or rebuilding performed, weigh into the specialized examination. Extra information as old photos of the assemble ing, abnormal occasions at the season of the misfortune date, and fix receipts are useful. When the reason for the split has been resolved, inclusion choices dependent on an assurance, for example, settling (ordinarily denied), weakening (regularly denied), blast (normally broadened) and vehicle sway (commonly expanded) can be made.



Figure 5

Figure 5 is a spoiled arrangement of floor joists that have deflected adequately to break wallboard in the room above. This is a case of the disappointment mode appeared in Figure 4 - weakening of the help structure.




Figure 6

Figure 6 indicates splitting of wallboard in an up-stairs room in the focal point of the home because of bracket inspire (Claims Magazine, February 2001). Due to bigger measures of protection in storage rooms as of late, the lower line of brackets will in general dry out and contract, causing an elevate of the support in the center. This can produce unattractive breaks in divider board except if the installer had taken consideration to permit more flexure of the wallboard in zones of extensive de-flection. This is a consequence of inappropriate development.



Figure 7

Figure 7 demonstrates a long break in new wallboard with a width of around an inch at the edge of the door jamb - a generally extensive split dislodging. This split was shaped immediately because of a flammable gas spillage powered blast in the building.



Figure 8

Figure 8 is a perspective of an ordinary carport floor piece X design break, an indication of all over soil development after some time. Lumps of residue and solid flotsam and jetsam have turned out to be inserted in the splits, suggesting that they have shaped after some time. This is a type of settling.



Figure 9

Figure 9 is a case of an incomplete breakdown of an establishment, which is basic among more established stone establishments. Mortar has decayed and stones have fallen into the cellar zone. The loss of basic establishment support has caused breaking of drywall in the building inside. This is a type of decay.



Figure 10

Figure 10 is a mortar joints has caused basic shakiness and further splitting in the brickwork that isn't deteriorated. This kind of breaking is ordinarily long haul related and a type of decay.

IV. .CONCLUSION

Observing should be conceivable to crack encouraging starts. The observing time frame is more prominent, more information to turn out to analyze the reason. Ought to be checked amid information gathering, research and upkeep tasks and the activities keep on working past its fruition is endorsed Should be monitored during data collection, research and maintenance operations and the operations continue to function beyond its completion is approved. It ought to likewise have the capacity to record the developments of opening and crack shutting is vertical shear. The various methodologies will not eliminate the need through analysis and investigation to identify the cause or causes of cracking and specify appropriate remedial work. However if it is

applied it will result in a more rational and consistent approach to the assessment of cracking in buildings. Its application will result in recommendations that reflect the severity of the cracking, the need for urgent remedial work or whether further monitoring is required. If the cracking affects the functioning of the building or individual elements the damage is described as serviceability damage.

REFERENCES

- G. Reinforced Concrete Structure, MUST, Ulaanbaatar; 2006. [1].
- Evaluating Cracks In Buildings by Charles C. Roberts, Jr., Ph.D., P.E. [2].
- [3]. [4]. R. Park, W. L. Gamble, Reinforced Concrete Slabs, John Wiley & Sons, Inc. 2000; 2000.
- C. C. Roberts, Jr., Ph.D., P.E, Evaluating Cracks in Buildings, http://www.croberts.com
- Causes, Evaluation and repair of cracks, ACI 224.IR, American Concrete Institute, Farmington Hills, MI. [5]. P. Dickinson, N. Thornton, Cracks Caused By Foundation Movement, BRE, ISBN: 978-1-86081-097-8
- [6]. BRE, (1995), Digest 344, Simple measuring and monitoring of movement in low-rise buildings. Part 2: Settlement, heave and out of plumb. CRC Ltd. [7].
- [8].

Rama Pramanick" Evaluating cracks on Reinforced Concrete Structure" International Journal of Computational Engineering Research (IJCER), vol. 09, no. 2, 2019, pp 01-05

www.ijceronline.com